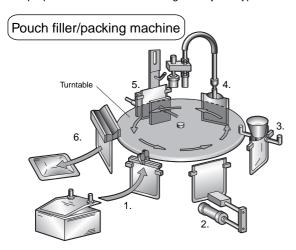
Overview of Cam Positioners

■ What is a Cam Positioner?

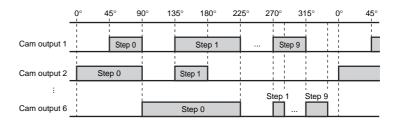
A Cam Positioner obtains angle data from an input device (e.g., an Encoder or Resolver) and uses preset ON/OFF angle settings to turn outputs ON and OFF. In food packing machines, for example, the Cam Positioner uses angle position data to control the timing of various mechanisms. The purpose of Cam Positioners is generally this type of timing control.



| 1. | Conf | trol | of | the | arm | that | sup | plies | bags | from | the | magazin | e |
|----|------|------|----|-----|-----|------|-----|-------|------|------|-----|---------|---|
| | | | | | | | | | | | | | |

- 2. Control of the pump-driven cylinder
- 3. Control of filling a solid object with a specific amount of liquid
- Control of the plunger and pump used to fill a body with a specific amount of liquid
- 5. Control of pouch sealing and air removal
- Control of the metal seal pressing time and discharge arm

| Cam | Ste | p 0 | Ste | p 1 | Step 9 | |
|---------|-------------|-----------|-------------|-----------|-------------|-----------|
| outputs | ON angle | OFF angle | ON angle | OFF angle | ON angle | OFF angle |
| 1. | 45° | 90° | 135° | 225° | 270° | 315° |
| 2. | 0° | 90° | 135° | 180° | | |
| | | | | | | |
| 6. | 90° | 225° | 270° | 285° | 315° | 345° |



■ Resolver

Unlike Encoders, Resolvers are simply structured and have no electronic components so their performance is virtually unaffected by dust or vibration. This makes them highly reliable and environmentally resistant. Because they are brushless as well, they are maintenance free and their service life depends solely on the ball bearings.



Features

Excellent Environmental Resistance

Resolvers boast excellent environmental resistance, particularly against oil, dust, temperature, and shock. They also have an ambient operating temperature range of -10 to 80° C.

Absolute Angle Detection

Resolvers can detect absolute angles and only one Resolver is needed for high-precision at 360 and 720 resolutions.

Shaft-load Tolerance: 196 N, Shaft Diameter: 10 mm (3F88L-RS17/RS17T).

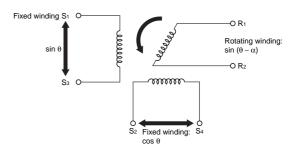
With a radial and thrust shaft-load tolerance of 196 N, Resolvers outclass all other detectors, such as Encoders.

Maximum Cable Length Up to 100 m

Resolver cables can be extended up to 100 m to enable remote operation and control from a location well away from the Resolver.

Operating Principle

As shown in the following diagram, $\sin\theta$ and $\cos\theta$ voltage is applied to the two sets of fixed windings, $S_1 – S_3$ and $S_2 – S_4$, respectively, that are mechanically 90° out of phase. Observing the $\sin\left(\theta - \alpha\right)$ voltage induced in the rotating winding $R_1 – R_2$ makes the Resolver a kind of rotating transformer that detects angles.



If the fixed winding is locked in position completely in phase with fixed winding $S_1 – S_3$ (energized by $\sin\theta$ voltage) for example, then $\sin\theta$ voltage will be induced in $R_1 – R_2$. When the rotating winding starts rotating, $\sin\left(\theta - \alpha\right)$ voltage will be induced in $R_1 – R_2$ because of the $\cos\theta$ voltage of the $S_2 – S_4$ winding that is 90° out of phase with the $S_1 – S_3$ winding. (See the figure below.)

A delay or advance of $\boldsymbol{\alpha}$ is detected and measured to determine absolute angles.

